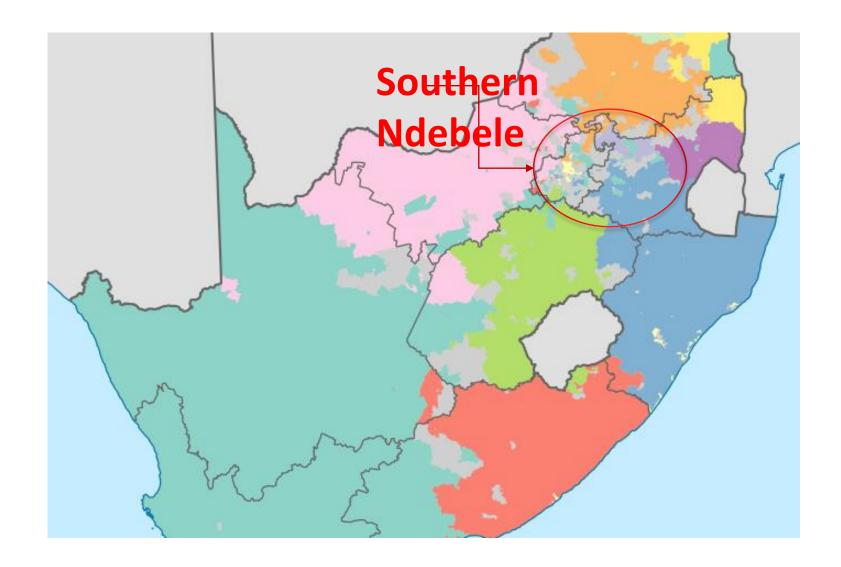


Look at the artwork or object for a moment.

What colors do you see? What shapes do you see? What lines do you see?

A painting by Dr Esther Mahlangu PHOTO COURTESY OF THE MELROSE GALLERY



The Ndebele are a small community within South **Africa.** They make up about 2% of the population. This group is known worldwide for its famous arts and crafts.

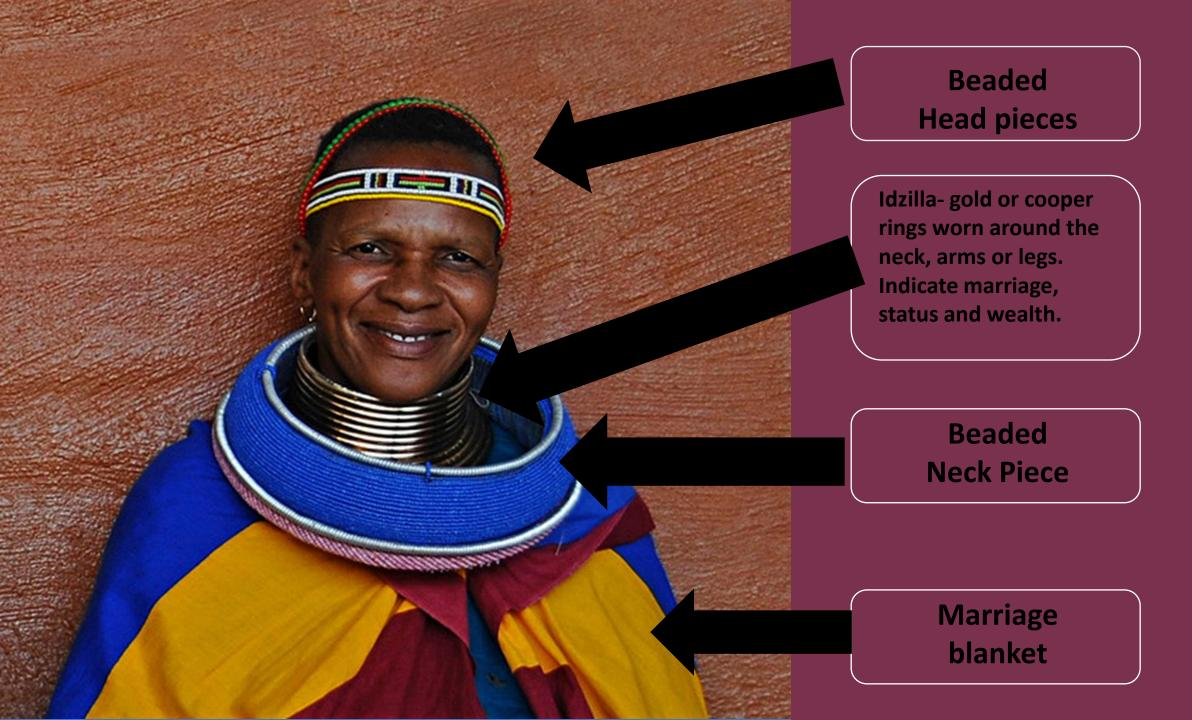





Painted Ndeble Houses

<u>Click to watch to watch a video on Ndeble homes</u>.

A painting by Dr Esther Mahlangu PHOTO COURTESY OF THE MELROSE GALLERY






A painting by Dr Esther Mahlangu PHOTO COURTESY OF THE MELROSE GALLERY Dr. Esther Mahlangu, South African, b. 1935

- Dr. Esther Mahlangu is globally acclaimed for her bright and bold abstract paintings that are inspired by Ndebele design.
- She was the first person to reimagine Ndebele design that is traditionally used for decorating houses on contemporary mediums.
- Dr. Mahlangu's works have been shown all over the world. She has collaborated with the world's most respected museums, celebrities and global brands including BMW.




Dr. Esther Mahlangu

Click <u>here</u> to learn about Dr. Esther Mahlangu's art.



Parallel lines are lines that are always the same distance apart. Parallel lines never intersect.








ESTHER Mahlangy 2009









Ndebele Art Project Description

- Today, we are going to make a Ndebele (EN DEH BEH LAY) painting. This artwork, just like the homes we viewed, display many properties of math, specifically geometry.
- Geometry can get complicated, but you already know some of its basic terms – point, lines, circles, triangles,.... But some terms may be new to you such as symmetry and parallel.
- There is so much geometry in the patterns painted on the Ndebele homes and artwork.

Ndebele Artwork Instructions

Materials needed

-White cardstock or construction paper

-ruler

-pencil

-colored pencils

-black (and if you have colored) markers